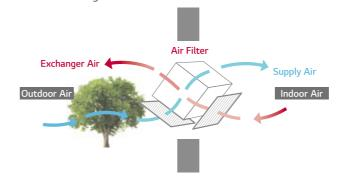


VENTILATION SOLUTIONS _ ERV _ KEY FEATURES

HIGH EFFICIENCY

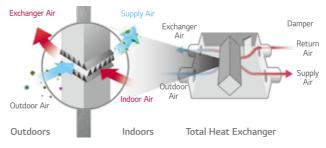
High Efficiency Heat Exchanger

Efficiency and comfort is ensured through the high-efficiency energy recovery central core which recovers energy from the indoor air and transfers it to the fresh incoming air without mixing the air stream.



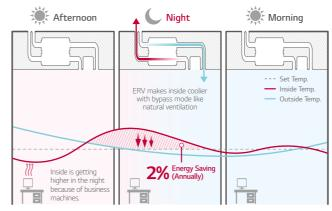
Exhaust System

The exhaust system uses a high static sirocco fan to effectively remove contaminants from indoor air. Supply and exhaust air flows are completely separated in the heat exchanger, allowing the LG ERV to filter out impurities before supplying outdoor air to ensure indoor air is fresh and healthy.



Night Time Free Cooling


During summer nights, indoor heat can be discharged outdoors and cool outdoor air can be brought indoors for energy savings.



% This function is operated with 'Night Time Free Cooling' on remote controller. (with MULTI V only) % Energy saving ratio can be differed by weather condition. * Test Condition

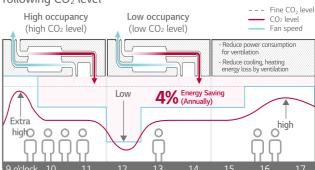
 Office (49,000ft²) / Occupancy: 30 / Area : London, UK
 ERV (1000 CMH) + MULTI V 4 (12HP) Unit Combination Other conditions are subject to BREEAM.

NECESSITY OF ERV



CO₂ Auto Operation

LG ERV reduces energy loss with auto fan speed control following CO₂ level

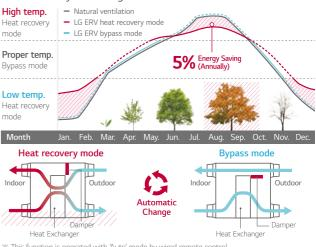


* This function is operated with 'Night Time Free Cooling' on remote controller. (with MULTI V only)

- Energy saving ratio can be differed by weather condition.
 Test Condition Office (49,000ft²) / Occupancy ; 30 / Area : London, UK
 - ERV (1000 CMH) + MULTI V 4 (12HP) Unit Combination
- Other conditions are subject to BREEAM.

Seasonal Auto Operation

LG ERV senses outdoor temperature and operates automatically following weather condition.



% This function is operated with 'Auto' mode by wired remote control.

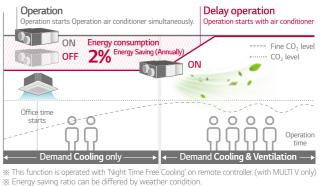
* Energy saving ratio can be differed by weather condition

* Test Condition: - Office (49,000ft²) / Occupancy: 30 / Area : London, UK - ERV (1,000 CMH) + MULTI V 4 (12HP) Unit Combination

Other conditions are subject to BREEAM.

Delay Operation

When the air conditioner and ERV are switched on simultaneously, delay operation can reduce unnecessary heating and cooling energy loss by slowing down automatic ERV operation.



% Test Condition - Office (49.000ft2) / Occupancy : 30 / Area : London, UK

- ERV (1000 CMH) + MULTI V 4 (12HP) Unit Combination
 - Other conditions are subject to BREEAM.

238 / 239

COMFORT & RELIABILITY

CO₂ Level Monitoring

 CO_2 sensor senses CO_2 level in the room. Users can monitor CO2 level on new wired remote controller, and ERV controls the fan speed automatically following the level.

CO₂ Level Visualization

 CO_2 sensor senses indoor CO_2 level and displays it on new wired remote controller.





Main display If the CO₂ level is above 900ppm in the room, the red mark is on

CO₂ level and room condition are displayed continuously CO₂ 1,215ppi

nfort l 20.5

CO2

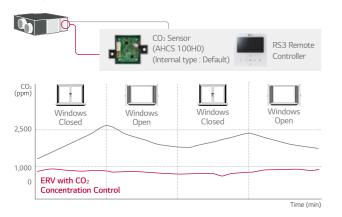
Further information

een image may change * Applicable to only Standard III, Premiu

CO₂ Concentration Control


CO₂

Using CO₂ sensor, LG ERV controls exhaust air flow automatically to keep indoor air fresh under settled CO₂ concentration.



High Durability

LG ERV durability is increased through bacteria-resistant material of heat exchanger and corrosion protection coating. It prevents shortening product life due to corrosion and mold and supplies high quality air to inside by minimizing the bacteria.











CONVENIENCE

Easy Control

Wired remote controller is easy for usage.



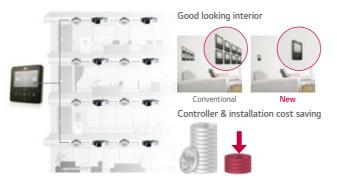
 Indoor CO₂ level Alarm for filter change / Remained time to change filters

Group Control

1 wired remote controller up to 16 ERV (Including air conditioner). It is convenient for large common space such as lobby.

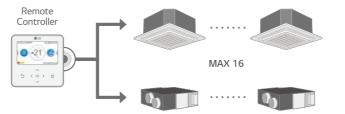
Several units combination

16 units group control is available with 1 remote controller.



Interlocking with Air Conditioning System

- LG ERV can be interlocked with air conditioners and controlled individually.
- This function can be operated when the system is connected with 1 remote controller.

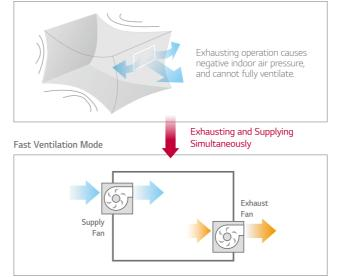


CONVENIENCE

Fast Ventilation Mode

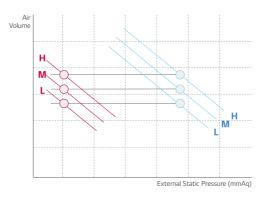
Fast ventilation mode prevents the spread of contaminants under negative indoor pressure, and makes indoor air fresh and comfortable quickly.

Only Exhausting



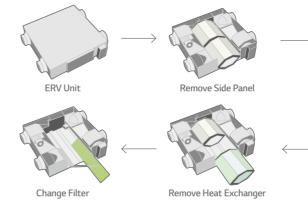
External Static Pressure Control

The high static pressure fan can control the air volume depending on the length of the duct. It is also easy to control the pressure level by using the remote controller for a more flexible duct installation and easier testing.



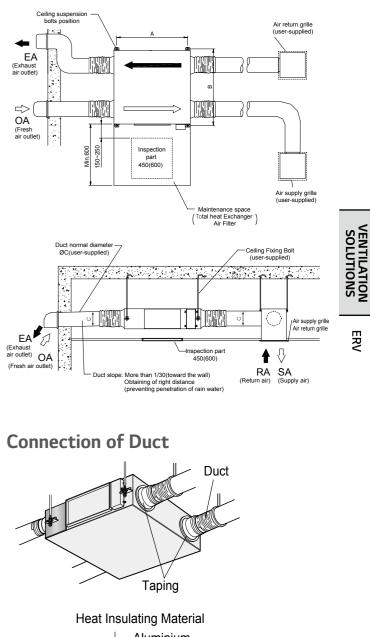
Easy Cleaning and Filter Change

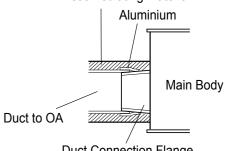
Filter can be conveniently changed and cleaned.



Installation Scene

LZ-H025GBA4 / LZ-H035GBA5 / LZ-050GBA5





LZ-H025GBA4 / LZ-H035GBA5 LZ-H050GBA5



Model			Unit	LZ-H025GBA4	LZ-H035GBA5	LZ-H050GBA5			
Dimensions (W x H x D)	Body		mm	988 x 273 x 1,014					
Weight	Body		kg	44					
Power Supply			Ø, V, Hz		1, 220-240, 50/60				
Normal Air flow			m³/h	250	250 350				
	Operating Step			Super-high / High / Low					
	Current SH / H / L		A	0.70 / 0.60 / 0.42	0.70 / 0.60 / 0.42 1.05 / 0.90 / 0.50				
	Power Input	SH/H/L	W	97 / 87 /52	150 / 125 / 60	247 / 230 / 95			
	Air Flow	SH/H/L	m³/h	250 / 250 / 150	350 / 350 / 210	500 / 500 / 320			
	External Static Pressure	SH/H/L	Pa	100 / 70 / 50	150 / 100 / 50	150 / 100 / 50			
ERV Mode	Temperature Exchange Efficiency	SH / H / L	%	80 / 80 / 83	80 / 80 / 82	79 / 79 / 82			
	Enthalpy Exchange	Heating (SH / H / L)	%	70 / 70 / 72	75 / 75 / 80	75 / 75 / 78			
	Efficiency	Cooling (SH / H / L)	%	66 / 66 / 68	71 / 71 / 75	68 / 68 / 75			
	Energy Label	A+ to G Scale		A	В	В			
	Sound Pressure Level	SH/H/L	dB(A)	29 / 28/ 24	35 / 32 / 26	37 / 36 / 28			
	Sound Power Level	SH/H/L	dB(A)	50	53 / 50 / 42	57 / 56 / 46			
	Operating Step			Super-high / High / Low					
	Current	SH/H/L	A	0.70 / 0.60 / 0.42	1.05 / 0.90 / 0.50	1.65 / 1.56 / 0.80			
Svpass Mode	Power Input	SH/H/L	W	97 / 87 /52	150 / 125 / 60	247 / 230 / 95			
sypass would	Air Flow	SH/H/L	m³/h	250 / 250 / 150	350 / 350 / 210	500 / 500 / 320			
	External Static Pressure	SH / H / L	Pa	100 / 70 / 50	150 / 100 / 50	150 / 100 / 50			
	Sound Pressure Level	SH/H/L	dB(A)	29 / 29/ 25	35 / 33 / 26	37 / 37 / 28			
Juct Work		Qty	EA	4					
		Size (Ø)	mm	Ø200					
Supply Air Fan		Qty	EA	1					
Supply Air Fan		Туре		Direct-Drive Sirocco					
Exhaust Air Fan		Qty	EA	1					
		Туре		Direct-Drive Sirocco					
		Qty	EA		2				
Filters		Туре		Cleanable fibrous fleeces					
		Size (W x H x D)	mm		855 x 10 x 166				

Note : 1. ERV mode : Total Heat Recovery Ventilation mode

Refer to dimensional drawings.
 Noise level :

Noise level :

 The operating conditions are assumed to be standard.
 Sound measured at 1.5m below the center the body.
 Sound level will vary depending on a range of factors such as the construction(acoustic absorption coefficient) of particular room in which the equipment is installed.
 The sound level at the air discharge port is about 8 dB(A) higher than the unit's operating sound.
 Temperature and Enthalpy Exchange Efficiency at cooling Indoor Temperature : 26.5°C DB, 65.5% RH, Outdoor Temperature : 34.5°C DB, 75% RH
 Temperature and Enthalpy Exchange Efficiency at heating Indoor Temperature : 20.5°C DB, 59.5% RH, Outdoor Temperature : 5°C DB, 65% RH
 Temperature Exchange efficiency is tested at heating condition.

Accessories

Chassis	LZ-H025GBA4	LZ-H035GBA5	LZ-H050GBA5				
Drain Pump		-					
Cassette Cover	-						
Refrigerant Leakage Detector	-						
EEV Kit		-					
Independent Power Module		-					
Robot Cleaner		-					
Pre Filter (Washable)	-						
Ion Generator	-						
CO ₂ Sensor	O						
Ventilation Kit	-						
IR Receiver							
Zone Controller		-					
Dry Contact (with additional accessory)	PDRYCB000 (1 point contact) PDRYCB500 (Modbus)						
External Input (1 point)		-					
Wi-Fi		-					

 $\otimes \bigcirc$: Applied, - : Not applied

Option : Refer to model name in table

ERV

LZ-H080GBA5 / LZ-H100GBA5 LZ-H150GBA5 / LZ-H200GBA5

Model			Unit	LZ-H080GBA5	LZ-H100GBA5	LZ-H150GBA5	LZ-H200GBA5		
Dimensions (W x H x D)	Body		mm	1,101 x 4	1,101 x 405 x 1,230		1,353 x 815 x 1,230		
Weight	Body		kg	63		1:	30		
Power Supply			Ø, V, Hz	1, 220-24	1, 220-240, 50/60		40, 50/60		
Normal Air flow			m³/h	800 1,000		1,500	2,000		
	Operating Step			Super-high / High / Low		Super-high / High / Low			
	Current	SH / H / L	A	2.13 / 1.75 / 1.00	2.92 / 2.38 / 1.40	4.26 / 3.50 / 2.00	5.92 / 4.76 / 2.80		
	Power Input	SH/H/L	W	328 / 266 / 144	463 / 370 / 208	660 / 530 / 290	926 / 740 / 420		
	Air Flow	SH / H / L	m³/h	800 / 800/ 660	1,000 / 1,000 / 800	1,500 / 1,500 / 1,200	2,000 / 2,000 / 1,600		
	External Static Pressure	SH / H / L	Pa	160 / 100 / 50	160 / 100 / 50	160 / 100 / 50	160 / 100 / 50		
ERV Mode	Temperature Exchange Efficiency	SH / H / L	%	82 / 82 / 83	80 / 80 / 81	82 / 82 / 83	80 / 80 / 81		
	Enthalpy Exchange	Heating (SH / H / L)	%	73 / 73 / 76	71 / 71/ 73	73 / 73 / 76	71 / 71/ 73		
	Efficiency	Cooling (SH / H / L)	%	66 / 66 / 70	64 / 64 / 67	66 / 66 / 70	64 / 64 / 67		
	Sound Pressure Level	SH/H/L	dB(A)	40 / 36 / 32	40 / 37 / 33	43 / 39 / 35	43 / 40 / 36		
	Sound Power Level	SH / H / L	dB(A)	56 / 53 / 47	59 / 56 / 52	59 / 56 / 50	62 / 59 / 55		
	Operating Step			Super-high / High / Low		Super-high / High / Low			
	Current	SH / H / L	A	2.13 / 1.75 / 1.00	2.92 / 2.38 / 1.40	4.26 / 3.50 / 2.00	5.92 / 4.76 / 2.80		
Dumana Mada	Power Input	SH/H/L	W	328 / 266 / 144	463 / 370 / 208	660 / 530 / 290	926 / 740 / 420		
Bypass Mode	Air Flow	SH / H / L	m³/h	800 / 800/ 660	1,000 / 1,000 / 800	1,500 / 1,500 / 1,200	2,000 / 2,000 / 1,600		
	External Static Pressure	SH / H / L	Pa	160 / 100 / 50	160 / 100 / 50	160 / 100 / 50	160 / 100 / 50		
	Sound Pressure Level	SH / H / L	dB(A)	41 / 37 / 33	41 / 38 / 34	44 / 40 / 36	44/41/37		
Duct Work		Qty	EA	4		4 + 2			
DUCL WOIK		Size (Ø)	mm	Ø2	Ø250		Ø250 + Ø350		
Supply Air Fan		Qty	EA	1		2			
		Туре		Direct-Drive Sirocco		Direct-Drive Sirocco			
Exhaust Air Fan		Qty	EA	1		2			
		Туре		Direct-Drive Sirocco		Direct-Drive Sirocco			
		Qty	EA		2	4			
Filters		Туре		Cleanable fibrous fleeces		Cleanable fibrous fleeces			
		Size (W x H x D)	mm	1,148 x	6 x 245	1,148 x 6 x 245			

Note : 1. ERV mode : Total Heat Recovery Ventilation mode

Refer to dimensional drawings.
 Noise level :

Noise level :

 The operating conditions are assumed to be standard.
 Sound measured at 1.5m below the center the body.
 Sound level will vary depending on a range of factors such as the construction(acoustic absorption coefficient) of particular room in which the equipment is installed.
 The sound level at the air discharge port is about 8 dB(A) higher than the unit's operating sound.

 Temperature and Enthalpy Exchange Efficiency at cooling Indoor Temperature : 20.5°C DB, 64.5% RH, Outdoor Temperature : 34.5°C DB, 75% RH
 Temperature and Enthalpy Exchange Efficiency at heating Indoor Temperature : 20.5°C DB, 59.5% RH, Outdoor Temperature : 5°C DB, 65% RH
 Temperature Exchange efficiency is tested at heating condition.

Accessories

Chassis	LZ-H080GBA5 LZ-H100GBA5 LZ-H150GBA5 LZ-H200GBA5
Drain Pump	-
Cassette Cover	-
Refrigerant Leakage Detector	
EEV Kit	
Independent Power Module	-
Robot Cleaner	
Pre Filter (Washable)	-
Ion Generator	-
CO ₂ Sensor	0
Ventilation Kit	
IR Receiver	-
Zone Controller	
Dry Contact (with additional accessory)	PDRYCB000 (1 point contact) PDRYCB500 (Modbus)
External Input (1 point)	-
Wi-Fi	-

※ O : Applied, - : Not applied Option : Refer to model name in table



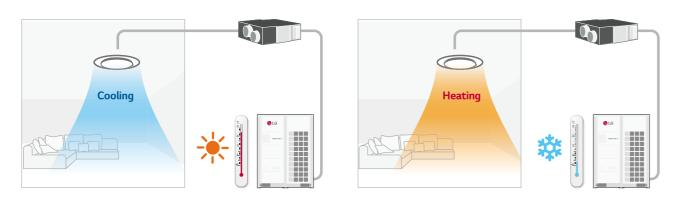
VENTILATION SOLUTIONS

ERV

ERV WITH DX COIL

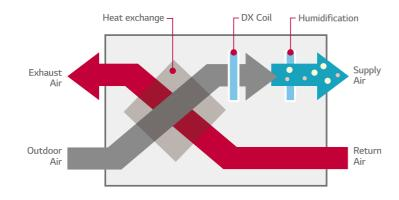
Providing Cool & Warm Fresh Air

During the summer, ERV DX can transform outdoor warm air into cool air for indoors, and it can prevent cold draft during the winter by supplying warm air.



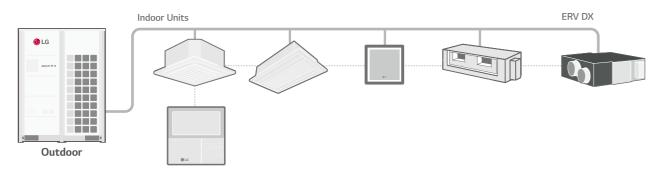
Total Air Conditioning Solution

LG ERV DX can be used as a Total Air Conditioning Solution. It can control condition of incoming air with the DX coil and humidifier for making comfortable indoor air. In the summer, LG ERV DX provides air conditioning by cooling and dehumidifying incoming air. During winter, warm air is provided by heating and humidifying incoming air.



Interlocking with MULTI V

LG ERV DX can be interlocked with MULTI V. It can be controlled individually by a wired remote controller connected to MULTI V indoor units.



ERV WITH DX COIL

LZ-H050GXH4 / LZ-H080GXH4 LZ-H100GXH4 / LZ-H050GXN4 LZ-H080GXN4 / LZ-H100GXN4

Model			LZ-H050GXH4	LZ-H080GXH4	LZ-H100GXH4	LZ-H050GXN4	LZ-H080GXN4	LZ-H100GXN4	
Fresh Air	Cooling	kW	4.93	7.46	9.12	4.93	7.46	9.12	
Conditioning Load	Heating	kW	6.73	9.80	11.72	6.73	9.80	11.72	
Temperature Exchange Efficiency	SH / H / L	%	86 / 86 / 87	80 / 80 / 81	76 / 76 / 78	86 / 86 / 87	80 / 80 / 81	76 / 76 / 78	
Enthalpy Exchange	Cooling (SH / H / L)	%	61 / 61 / 63	50 / 50 / 53	45 / 45 / 50	61 / 61 / 63	50 / 50 / 53	45 / 45 / 50	
Efficiency	Heating (SH / H / L)	%	76 / 76 / 77	67 / 67 / 69	64 / 64 / 66	76 / 76 / 77	67/67/69	64 / 64 / 66	
Operation Range	Outdoor air Temperature	°C	-15 ~ 45	-15 ~ 45	-15 ~ 45	-15 ~ 45	-15 ~ 45	-15 ~ 45	
Air Flow Rate	Heat Exchange Mode (SH / H /	L) CMH	500 / 500 / 440	800 / 800 / 640	1,000 / 1,000 / 820	500 / 500 / 440	800/800/640	1,000 / 1,000 / 82	
AIF Flow Rate	Bypass Mode (SH / H / L)	CMH	500 / 500 / 440	800 / 800 / 640	1,000 / 1,000 / 820	500 / 500 / 440	800/800/640	1,000 / 1,000 / 82	
Fan	External Static Pressure (SH / H /	L) Pa	160 / 120 / 100	140 / 90 / 70	110 / 70 / 60	180 / 150 / 110	170 / 120 / 80	150 / 100 / 70	
	System		Nat	ural Evaporating	Гуре		-		
Humidifier	Amount	kg/h	2.70	4.00	5.40		-		
	Pressure Feed Water	Mpa		0.02 ~ 0.49			-		
Sound Pressure	Heat Exchange Mode (SH / H /	L) dB(A)	38 / 36 / 33	39 / 37 / 34	40 / 38 / 35	39 / 37 / 35	41 / 38 / 36	41 / 39 / 36	
	Bypass Mode (SH / H / L)	dB(A)	39 / 37 / 34	40 / 38 / 35	40 / 38 / 35	39 / 37 / 35	41 / 38 / 36	41 / 39 / 36	
Refrigerant			R410A						
Power Supply	øwer Supply Ø, V, Hz			1, 220-240, 50/60					
Power Input	Heat Exchange Mode (SH / H /	L) kW	0.25 / 0.20 / 0.15	0.42 / 0.35 / 0.25	0.48 / 0.42 / 0.27	0.25 / 0.20 / 0.15	0.42 / 0.35 / 0.25	0.48 / 0.42 / 0.2	
(Nominal)	Bypass Mode (SH / H / L)	kW	0.25 / 0.20 / 0.15	0.42 / 0.35 / 0.25	0.48 / 0.42 / 0.27	0.25 / 0.20 / 0.15	0.42 / 0.35 / 0.25	0.48 / 0.42 / 0.2	
Nominal Running	Heat Exchange Mode (SH / H /	L) A	1.5 / 1.3 / 1.0	2.5 / 2.0 / 1.5	3.6 / 3.2 / 2.3	1.5 / 1.3 / 1.0	2.5 / 2.0 / 1.5	3.6 / 3.2 / 2.3	
Current (RLA)	Bypass Mode (SH / H / L)	A	1.5 / 1.3 / 1.0	2.5 / 2.0 / 1.5	3.6 / 3.2 / 2.3	1.5 / 1.3 / 1.0	2.5 / 2.0 / 1.5	3.6 / 3.2 / 2.3	
Heat Exchange System			Air to air cross flow total heat (Sensible + Latent heat) exchange			Air to air cross flow total heat (Sensible + Latent heat) exchange			
Heat Exchange Eler	nent		Specially processed non-flammable paper			Specially processed non-flammable paper			
Air Filter			Multidirectional fibrous fleeces			Multidirectional fibrous fleeces			
Dimensions	W×H×D	mm	1,667 x 365 x 1,140			1,667 x 365 x 1,140			
Net Weight		kg	105			98			
Piping Connection	Liquid	mm	Ø6.35		Ø6.35				
	Gas	mm	Ø12.7			Ø12.7			
	Water	mm	Ø6.35				-		
	Drain Pipe (Internal Dia.)	mm (inch)	Ø25 (1)			Ø25 (1)			
Connection Duct Diameter mm			Ø250			Ø250			

Note : 1. Cooling Capacity Test condition - Indoor temperature : 27°C DB, 19°C WB / Outdoor temperature : 35°C DB 2. Heating Capacity Test condition - Indoor temperature : 20°C DB / Outdoor temperature : 7°C DB, 6°C WB 3. Humidifying capacity is based on the following conditions - Indoor temperature : 20°C DB, 15°C WB / Outdoor temperature : 7°C DB, 6°C WB 4. Cooling and heating capacities are based on the following conditions. : Fan is based on High and Super-high. The operating sound measured at the point 1.5 m below the center of the unit is converted to that measured at an anechoic chamber.
 The specifications, designs and information here are subject to change without notice.

Accessories

Chassis	LZ-H050GXH4
Drain Pump	
Cassette Cover	
Refrigerant Leakage Detector	
EEV Kit	
Independent Power Module	
Robot Cleaner	
Pre Filter (Washable)	
lon Generator	
CO ₂ Sensor	
Ventilation Kit	
IR Receiver	
Zone Controller	
Dry Contact (with additional accessory)	
External Input (1 point)	
Wi-Fi	

※ ○ : Applied, - : Not applied Option : Refer to model name in table



LZ-H080GXH4 LZ-H100GXH4 LZ-H050GXN4 LZ-H080GXN4 LZ-H100GXN4

